CASE STUDY

# Beam Me Up, Scotty: PURELAB® Option Q delivers essential ultra pure water

Diamond Light Source, United Kingdom

WATER TECHNOLOGIES

#### CASE STUDY

## Diamond Light Source situated in Oxford, UK has over 60 laboratories

Diamond Light Source, situated in Oxford, UK has over 60 laboratories and to meet the wide range of user applications, 20 ELGA PURELAB<sup>®</sup> Option-Q water purification systems were required to meet the demanding specific water quality standards.

#### Background

Diamond Light Source, the synchrotron complex on the Harwell Science and Innovation Campus, produces x-ray, infrared and ultra-violet beams of exceptional brightness. These highly focused beams of light are enabling scientists and engineers to probe deep into the basic structure of matter and materials, answering fundamental questions about everything from the building blocks of life to the origin of our planet. When Diamond opened in 2007, seven cutting edge experimental stations, called 'beamlines' were operational. Four more are now operational, with an additional 11 in various stages of construction and optimisation, bringing the total of operational beamlines to 22 by 2012.




Figure 1: Aerial view of Diamond Light Source

## case study Diamond Beamlines

The facility will ultimately host up to 40 cutting edge research stations each designed primarily to support a particular research community or technique.

### The portfolio of beamlines at Diamond has been chosen, in consultation with the scientific community, to support the life, physical and environmental sciences.

The beamlines are 'spurs' from the synchrotron's storage ring and each consists of three 'hutches' (figure 2). Synchrotron light generated in the storage ring is monitoring and as much of the 215W/mm2 heat load as possible is removed from the light beam and it then enters an optic hutch, which contains optical devices such as mirrors and diffraction gratings to filter and focus the beam. The second or experimental hutch houses the experimental equipment. Researchers place their sample on a rotating arm, surrounded by detectors, to register the data given by the sample when the beam of light is targeted on it. The final hutch or control cabin is where the scientific team monitors the experiment. Through powerful computers, they can control the alignments, sample position and gather the data obtained by the detectors.




Figure 2. Model of the machine at Diamond Light Source

#### CASE STUDY

# Research & Development

Synchrotron light is advancing research and development in a range of scientific fields, including protein crystallography and cell biology in the biomedical sector; microbiology, disease mechanisms and high resolution imaging for medical research; toxicology, atmospheric research, clean combustion and cleaner industrial production technologies for environmental sciences and plants genomics, soil studies and plant imaging for agriculture.

In the engineering field it contributes to rapid analysis of drill core samples, comprehensive characterisation of ores for ease of mineral processing; advanced materials including nanostructures, intelligent polymers, ceramics, light metals and alloys, electronic and magnetic materials; imaging of industrial processes in real time, high resolution imaging of cracks and defects in structures, the operation of catalysts in large chemical engineering processes; and forensic analysis of extremely small and dilutes samples.

Users at Diamond will have access to a range of facilities to support their experiments. When it's complete there will be over 50 laboratories around the ring, occupying over 2400m<sup>2</sup> and providing both general facilities for all users, and specialised laboratories for individual beamlines. Each laboratory needs ultra pure water for a variety of uses like standard solution and sample preparation, media production and analytical procedures. The modular approach to construction and expansion at Diamond lends itself to a modular approach to water purification.

Mains water (via laboratory breaktanks) is supplied to all the laboratories and ultra pure water is generated locally wherever it is needed, directly from the main supply. Diamond has so far installed 20 of ELGA's PURELAB Option-Q 15 laboratory water purifiers to meet this duty, each capable of producing up to 15 liters/ hour of ultra pure water. With such a wide range of user applications, each demanding specific water quality standards, Diamond set a quality specification (Table 1) that would satisfy them all. Meeting this specification from mains water means that the PURELAB Option-Q has to cram a lot of technology into a small, bench-top cabinet, as the process flow (Figure 3) shows.

Parameter	Value	Units
Resistivity	18.2	MΩ-cm
TOC	<10	μg/1C
Bacteria	<1	CFU/ml
Particle Filtration	0.2	μm

**Table 1: Purified water specifications** 

## case study Diamond Beamlines

An integral pump boosts the main water pressure and delivers it to a pre-treatment cartridge that combines particle filtration and granular activated carbon to remover residual chlorine, heavy metals and organic contaminants. It then passes through a reverse osmosis membrane.

The latest generation of membranes provide up to 98% rejection of dissolved ionic impurities and over 99% removal of organics, particles and bacteria. The resulting water, typically better than distilled water, is then passed to the 'polishing' section. This consists of a storage reservoir from which water is continuously re-circulated through an 185nm UV lamp and ion exchange cartridges to produce ultrapure water at 18.2 M $\Omega$ .. Finally, a 0.2 µm point of use filter ensures virtually sterile water at the dispensing tap. Cartridge changing on the PURELAB Option-Q is made easy by large front access doors and sanitisation is a simple and fully validated procedure. A microprocessorcontrolled management system provides continuous monitoring of water purity, cartridge change early warning and data collection capabilities via an RS232 interface in full compliance with GLP guidelines.

Satisfying the various water quality needs of the wide range of research interests of Diamond's users, as well as the unique approach to facility design, would be difficult with a conventional central water purification system. Local, mains water fed purification stations at the point of use has provided a cost effective and flexible solution.

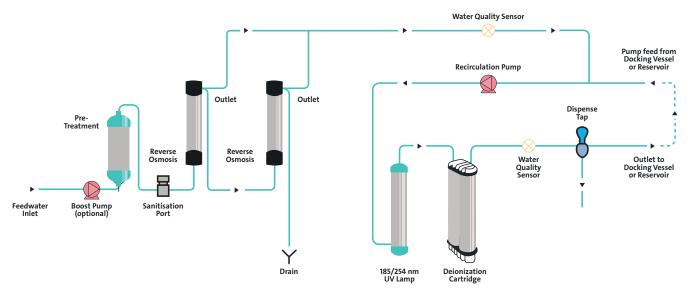


Figure 3. Process Flow for PURELAB Option-Q

# Dedicated DDiscovery

#### info@elgalabwater.com/www.elgalabwater.com

ELGA Labwater are specialists in the engineering, service & support of water purification systems.

Unrivalled product design has achieved international recognition and awards.

Worldwide technical service teams support science & healthcare globally with specialist expertise.

Global digital performance monitoring from Hubgrade ensures laboratory work is uninterrupted.

A global supply chain supports clients from regional centres on every continent.

To find your nearest ELGA representative, go to www.elgalabwater.com and select your country for contact details.

Elga Global Operations Centre. tel: +44 (0) 203 567 7300 fax: +44 (0) 203 567 7205













OVER 70 INTERNATIONAL PATENTS

ELGA is the global laboratory water brand name of Veolia Water Solutions & Technologies. The information contained in this document is the property of VWS (UK) Ltd, trading as ELGA LabWater, and is supplied without liability for errors or omissions. © VWS (UK) Ltd. 2021 – All rights reserved ELGA® and MEDICA® are registered trademarks of VWS (UK) Ltd. All rights reserved Aptio<sup>™</sup> a trademark of Siemens Healthcare Diagnostics. As part of our policy of continual improvement we reserve the right to alter the specifications given in this application note. P058\_ELGA\_Customer\_Testimonial\_collateral\_Rebrand